Council On Recycling

Responsible Unit (RU) & Material Recovery Facility (MRF) Data

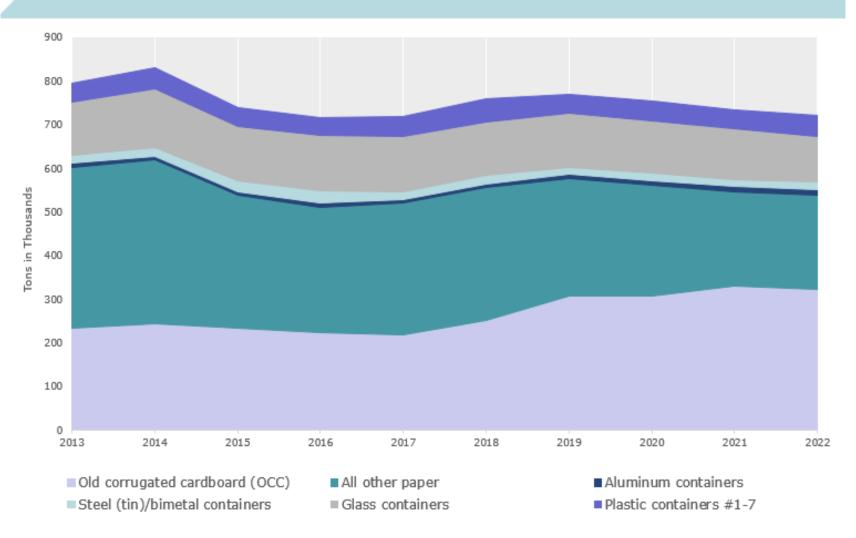
May 2024

Recyclable Materials Collected by Wisconsin Self-Certified MRFs (in tons)

Mandatory Reporting - Banned	2022	% Change from 2021
Old corrugated cardboard (OCC)	322,492	-2.0%
All other paper	215,811	-0.7%
Aluminum containers	12,353	1 7.0%
Steel (tin)/bimetal containers	17,931	1 5.8%
Glass containers	105,282	-9.3%
Plastic containers #1-7	47,647	10.2%
Total Mandatory Reporting	721,516	-1.7 %

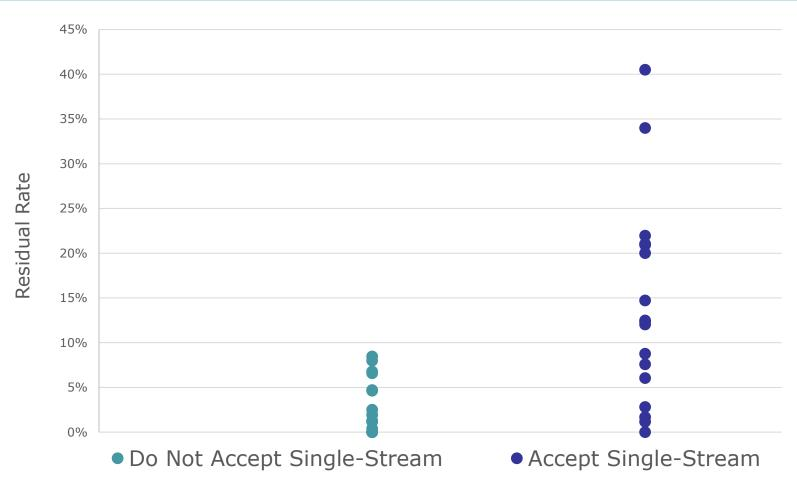
Self-Certified MRF Data Trends: Mandatory Reporting- Banned Materials





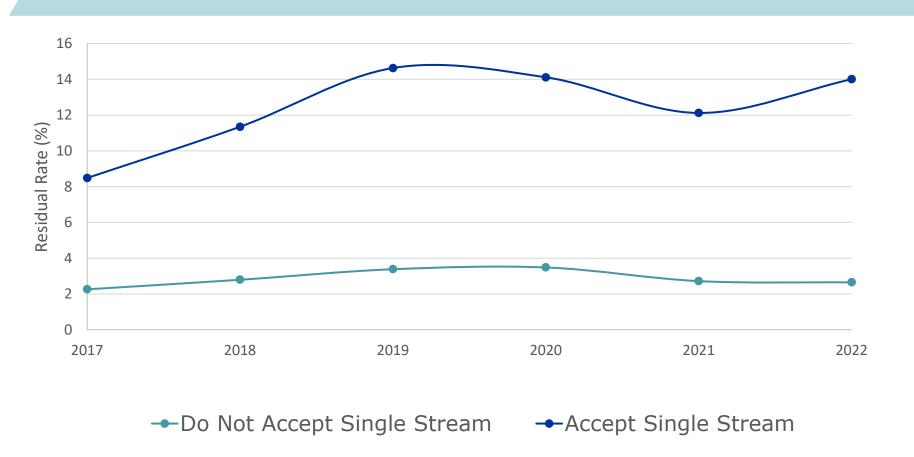
Self-Certified MRF Data Trends: Residual Rate Comparison

Residual Rates Based on % Received for All Self-Certified MRFs Located in WI in 2022



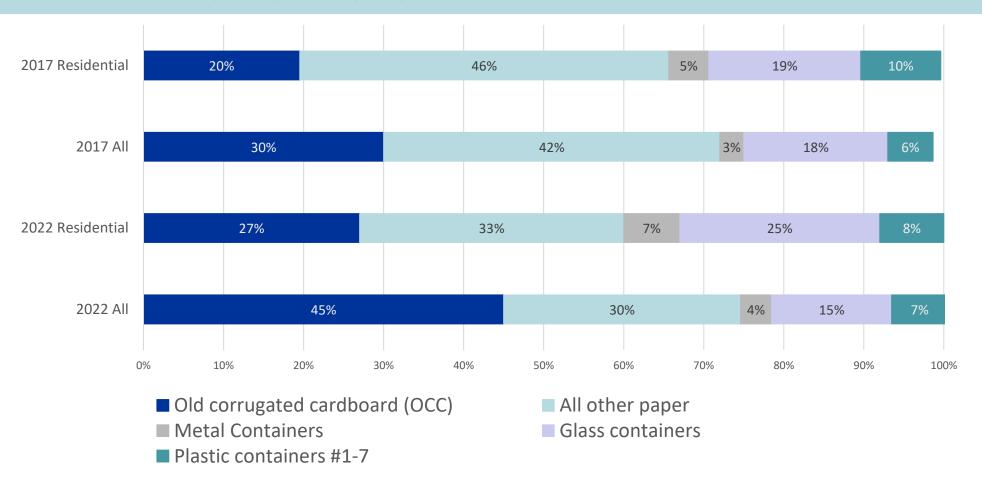
Self-Certified MRF Data Trends: Mandatory Reporting- Banned Materials

Residual Rate Trends Based on % Received for All Self-Certified MRFs Located in WI through 2022



Self-Certified MRF Data Trends: Materials Breakdown

Breakdown of Materials Sent to End Markets by WI Self-Certified MRFs- 2017 vs 2022



Note: Residential numbers are determined from MRFs that report \geq 90% inbound materials as residential.

2022 Recycling Responsible Unit Annual Report

1,083 RUs in 2022, 1,048 received recycling grant

Transitioned to new reporting system

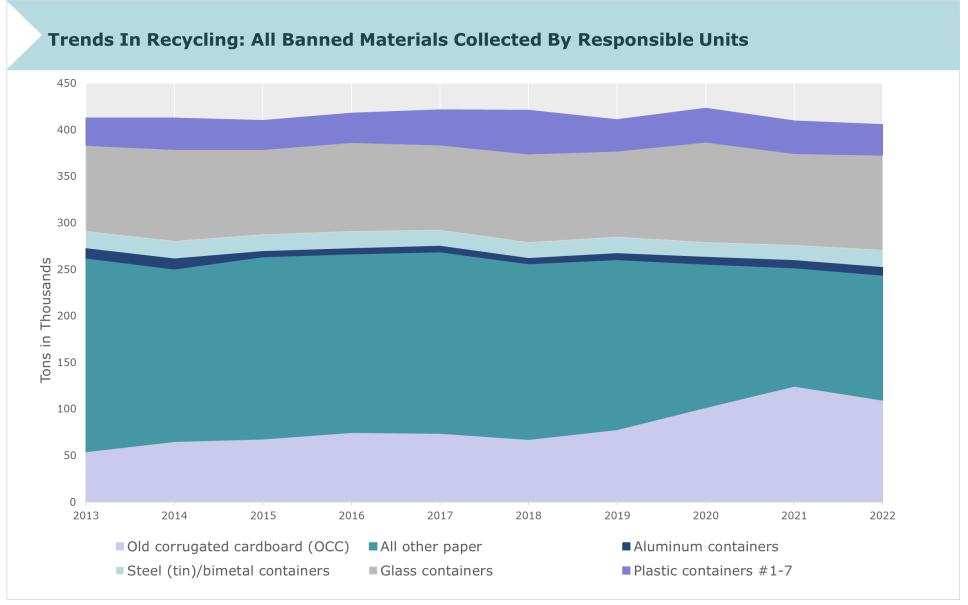
~406,000 tons (136 lbs per capita) mandatory recyclables reported

24 On probation, 1 NON for failure to report by deadline

11 Off probation from RY21, no financial penalties

Significant decrease in data reporting errors

Responsible Unit Data Trends: Mandatory Reporting-Banned Materials



Recyclable Materials Collected by Wisconsin Responsible Units (in tons)

Mandatory Reporting - Banned	2022	% Change from 2021
Old corrugated cardboard (OCC)	109,651	-11.9%
All other paper	134,089	1 5.2%
Aluminum containers	8,992	11.3%
Steel (tin)/bimetal containers	17,985	11.3%
Glass containers	102,230	1 3.9%
Plastic containers #1-7	33,006	-6.9%
Total Mandatory Reporting	405,953	-1.0%
WI Population	5,989,875	1 0.8%
Per capita mandatory reporting (lbs)	136	-1.8%